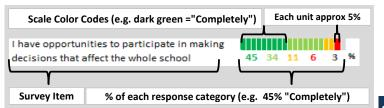
#### **CLARK ES**

#### **HOW TO READ THIS REPORT**



# **RESPONSE RATE**

# My School's Response Rate

- > 75%
- Results not reported for schools with a response rate less than 25%.
- · Response rate estimated by dividing the school's April 2019 enrollment by total number of children parents report having at the school.

# SCHOOL RECOMMENDATION

How likely are parents to recommend this school, on a scale of 1 to 10?

My School's Average Score

8.9

## **SCHOOL COMMUNITY**

My School's Score	72	STRONG
-------------------	----	--------

How much do you agree with the following statements about your child's school?



The school invites me to meetings and special school events I know what the important issues are in the school

I have opportunities to participate in making

decisions that affect the whole school community

# 

# PARENT-TEACHER PARTNERSHIP

My School's Score	73	STRONG
-------------------	----	--------

How much do you agree with the following statements about your child's

•	•	_	••	•	•	u	٠,	1
t	e	a	c	h	е	r	?	



Network - ISP

I am comfortable sharing my concerns with this teacher(s)

My child will be more successful as an adult because of this teacher(s)

The teacher(s) lets me know what they are working The teacher(s) contacts me personally to discuss my

child (strengths, weaknesses, etc.) The teacher(s) provides suggestions for how to support my child in school

% **75** 18 **5 2** 0

#### **MEASURE SCORES**

 Scores are calculated by aggregating the response items in that measure, giving more weight to those reponse items that are harder to agree with.

• Because schools are compared to other schools in the district, performance may be labeled "weak" despite having a majority of positive responses to individual items.

#### SCORE SCALE

80-100 VERY STRONG

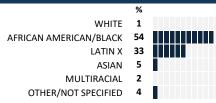
STRONG

NEUTRAL 20-39 WEAK

0-19 VERY WEAK

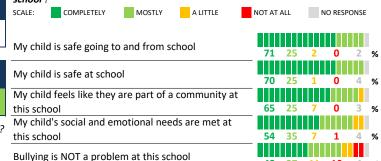
48 27 11 10

### **SURVEYED PARENT RACE**



# **SCHOOL SAFETY**

How much do you agree with the following statements about your child's school?



## **QUALITY OF FACILITIES**

My School's Score	66	STRONG
-------------------	----	--------

How would you rate the quality of the following facilities at your school?



## **ADDITIONAL ITEMS**

How much do you agree with the following statements?										
SCALE:	COMPLETELY	MOSTLY	A LITTLE	NO	TA TO	ALL	N	O RESP	ONSE	
The school's policies and programs reflect the										
diversity of the families in the community					60	32	5	2	1	%
Students and parents are treated fairly regardless										
of social or cultural background					65	30	1	1	3	%
There are many different ways I can be involved										
with the school					61	32	3	1	3	%



School ID - 609795